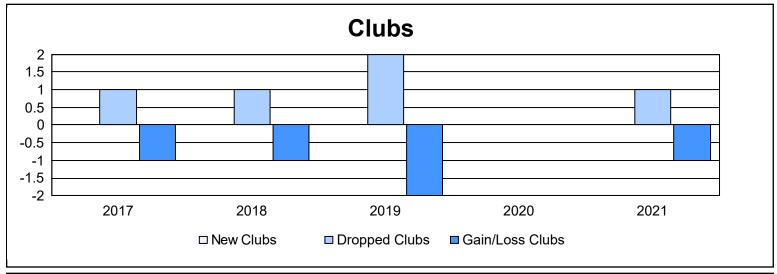
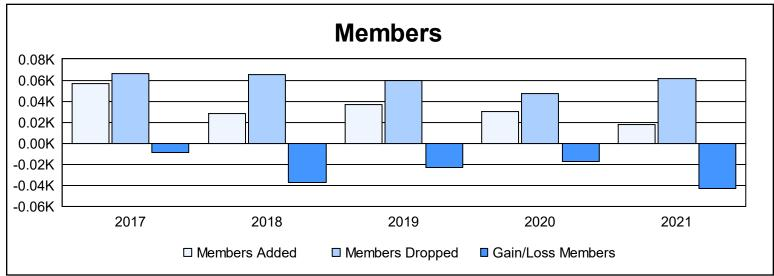
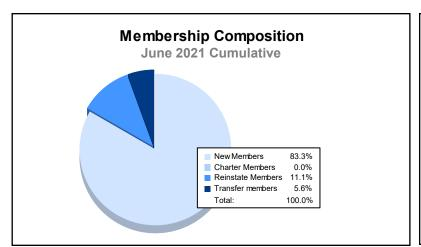
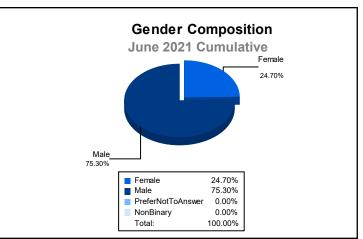
District 28 U As of June 2021 Cumulative

Year	New Clubs	Dropped Clubs	Gain/ Loss Clubs	New Members	Charter Members	Reinstate Members	Transfer Members	Total Member Added	Total Members Dropped	Gain/ Loss Members
2016-2017	0	1	-1	56	0	0	1	57	66	-9
2017-2018	0	1	-1	24	0	3	1	28	65	-37
2018-2019	0	2	-2	33	1	2	1	37	60	-23
2019-2020	0	0	0	28	0	2	0	30	47	-17
2020-2021	0	1	-1	15	0	2	1	18	61	-43
Average	0	1	-1	31	0	2	1	34	60	-26









MBR0065 Page 2 of 2 11/15/2021 2:32:00AM